Stage 6 PROMPT sheet

6/1 Place value in numbers to 10million

The position of the digit gives its size

1	Ten millions
2	Millions
3	Hundred thousands
4	Ten thousands
5	thousands
6	hundreds
7	tens
8	units

Example

The value of the digit '1' is 10 000 000
The value of the digit '2' is 2 000 000
The value of the digit '3' is 300 000
The value of the digit '4' is 40 000

6/1 Round whole numbers

Example 1- Round 342 679 to the nearest 10 000

- Step 1 Find the 'round-off digit' 4
- Step 2 Move one digit to the right 2

4 or less? YES - leave 'round off digit' unchanged - Replace following digits with zeros

ANSWER - 340 000

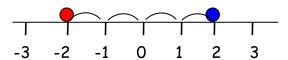
Example 2- Round 345 679 to the nearest 10 000

- Step 1 Find the 'round-off digit' 4
- Step 2 Move one digit to the right 5

<u>5 or more</u>? YES - add one to 'round off digit'
- Replace following digits with zeros

<u>ANSWER - 350 000</u>

6/2 Negative numbers



$$2 \rightarrow -2 \longrightarrow$$
 We say 2 is bigger than -2 $-2 < 2 \longrightarrow$ We say -2 is less than 2

The difference between 2 and -2 = 4 (see line)

Remember the rules:

- When subtracting go down the number line
- When adding go up the number line
- 8 + 2 is the same as 8 2 = 6
- 8 + 2 is the same as 8 2 = 6
- 8 2 is the same as 8 + 2 = 10

6/3 Multiply numbers & estimate to check

6/3 Use estimates to check calculations

152 x 34 ≈150 x 30 ≈4500

≈ is the symbol for 'roughly equals'

6/3 <u>Divide numbers & estimate</u> to check

With a remainder also expressed as a fraction

e.g.
$$4928 \div 32$$

$$\begin{array}{r}
028\\15)432\\
-30\\\hline
132\\
-120\\\hline
12
\end{array}$$
ANSWER - $432 \div 15 = 28 \text{ r } 12$

$$= 28\frac{12}{15}$$

6/3 continued

With a remainder expressed as a decimal

$$\begin{array}{c}
0 & 2 & 8 \\
15 &) & 4 & 3 & 2 \\
 & & 15
\end{array}$$

$$\begin{array}{c}
0 & 2 & 8 \\
15 &) & 4^{4} & 3^{13} & 2 \\
 & & 1^{2} & 0
\end{array}$$

$$\begin{array}{c}
-3 & 0 \\
1 & 3 & 2 \\
-1 & 2 & 0 \\
1 & 2
\end{array}$$

6/3 Use estimates to check calculations

ANSWER - $432 \div 15 = 28$. 8

 $432 \div 15$ ≈ 450 ÷ 15 ≈ 30

6/4 Factors, multiples & primes

- **FACTORS** are what divides exactly into a
- e.g. Factors of 12 are:

	- •
1	12
2	6
3	4

Factors of 18 are:

١.	40.0.0	· -
	1	18
	2	9
	3	6

The common factors of 12 & 18 are: 1, 2, 3, 6, The Highest Common Factor is: 6

PRIME NUMBERS have only TWO factors

e.g. Factors of 7 are:

Factors of 13 are 13

So 7 and 13 are both prime numbers

• MULTIPLES are the times table answers

e.g. Multiples of 5 are: 5 10 15 **20** 25

Multiples of 4 are: 4 8 12 16 **20**

The Lowest Common Multiple of 5 and 4 is: 20

6/5 Order of operations

Bracket Indices

Divide

Multiply Do these in the order they appear

Add

} Do these in the order they appear

e.g.
$$3 + \frac{4 \times 6}{1} = 5 = 22$$

| first
| (2 + 1) × 3 = 9
| first

6/6 Addition

Line up the digits in the correct columns

e.g. 48p + £2.84 + £9 0.48 2.84 9.00 +£12.32 1 1

6/6 Subtraction

· Line up the digits in the correct columns

e.g. 645 - 427

HTU 6^{3} 4^{1} 5427 -

6/7 Equivalent fractions

To simplify a fraction

Example: $\frac{27}{36}$

First find the highest common factor of the numerator and denominator - which is 9, then divide

$$\frac{27^{\div 9}}{36 \div 9} = \frac{3}{4}$$

o To change fractions to the same denominator

Example: $\frac{3}{4}$ and $\frac{2}{3}$

Find the highest common multiple of the denominators - which is 12, then multiply:

$$\frac{3^{x3}}{4_{x3}} = \frac{9}{12}$$
 and $\frac{2^{x4}}{3^{x4}} = \frac{8}{12}$

6/8 Add & subtract fractions

Make the denominators the same

e.g.
$$\frac{1}{5} + \frac{7}{10}$$
 e.g. $\frac{4}{5} - \frac{2}{3}$ $= \frac{2}{10} + \frac{7}{10}$ $= \frac{9}{10}$ $= \frac{2}{15}$ Do not add denominators

6/9 Multiply fractions

- \circ Write 5 as $\frac{5}{1}$
- o Multiply numerators & denominators

e.g.
$$5 \times \frac{2}{3}$$

 $= \frac{5}{1} \times \frac{2}{3}$
 $= \frac{10}{3} = 3\frac{1}{3}$
e.g. $\frac{4}{5} \times \frac{2}{3}$
 $= \frac{8}{15}$

6/9 Divide fractions

- \circ Write 5 as $\frac{5}{1}$
- o Invert the fraction after ÷ sign
- o Multiply numerators & denominators

| e.g.
$$\frac{2}{3} \div 5$$
 | e.g. $\frac{4}{5} \div \frac{2}{3}$ | $= \frac{3}{2} \times \frac{1}{5}$ | $= \frac{4}{5} \times \frac{3}{2}$ | $= \frac{12}{10} = 1\frac{2}{10} = 1\frac{1}{5}$

6	6/10 <u>Multiply/divide decimals by 10, 100</u>							
	thousands	hundreds	tens	units	•	tenths	hundredths	thousandths
	4	3	5	2	•	6	1	7

 To <u>multiply</u> by 10, move each digit one place to the <u>left</u>

e.g. $35.6 \times 10 = 356$

Hundreds	Tens	Units	•	tenths
	_ 3	_ 5	•	- 6
3 4	5 1	6 *	•	

 To <u>divide</u> by 10, move each digit one place to the <u>right</u>

e.g.
$$35.6 \div 10 = 356 = 3.56$$

Tens	Units	•	tenths	hundredths
3 <	5 5	•	6 _	
	3	•	• 5	6

- To multiply by 100, move each digit 2 places to the left
- To <u>divide</u> by 100, move each digit 2 places to the <u>right</u>

AN ALTERNATE METHOD

Instead of moving the <u>digits</u>
Move the <u>decimal point the opposite way</u>

6/11 Multiply decimals

Step 1 - remove the decimal point Step 2 - multiply the two numbers

Step 3 - Put the decimal back in

6/11 Divide decimals

Use the bus shelter method Keep the decimal point in the same place Add zeros for remainders

6/12 Fraction, decimal, percentage equivalents

LEARN THESE:

$$\frac{1}{4}$$
 = 0.25 = 25%

$$\frac{1}{2}$$
 = 0.5 = 50%

$$\frac{3}{4}$$
 = 0.75 = 75%

$$\frac{1}{10}$$
 = 0.1 = 10%

Percentage to decimal to fraction

$$27\% = 0.27 = \frac{27}{100}$$

$$7\% = 0.07 = \frac{7}{100}$$

$$70\% = 0.7 = \frac{70}{100} = \frac{7}{10}$$

• Decimal to percentage to fraction

$$0.3 = 30\% = \frac{3}{10}$$

$$0.03 = 3\% = \frac{3}{100}$$

$$0.39 = 39\% = \frac{39}{100}$$

Fraction to decimal to percentage

$$\frac{4}{5} = \frac{80}{100} = 80\% = 0.8$$

Change to 100

$$\frac{3}{8}$$
 = 3 ÷ 8 = 8) $3.^{3}0^{6}0^{4}0$ = 0.375 = 37.5%

$$\frac{9}{12} = \frac{3}{4} = 0.75 = 75\%$$
Cancel by 3

6/13 Fraction of quantity

•
$$\frac{4}{5}$$
 means ÷ 5 x 4

e.g. To find
$$\frac{4}{5}$$
 of £40
5
£40 ÷ 5 x 4 = £40

6/13 Percentage of quantity

Use only

$$\circ$$
 50% - $\frac{1}{2}$

$$\circ$$
 10% - $\frac{1}{10}$

$$\circ \quad 1\% \quad -\frac{1}{100}$$

Example: To find 35% of £400

10% = £40

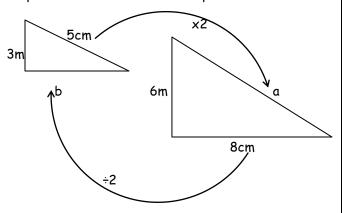
20% = £80

5% = £20

35% = £140

6/14 Similar shapes

When a shape is enlarged by a scale factor the two shapes are called SIMILAR shapes



Scale factor = $6 \div 3 = 2$ Length $a = 5 \times 2 = 10$ cm Length $b = 8 \div 2 = 4cm$

6/14 Unequal sharing

Example- unequal sharing of sweets

A gets

B gets

3 shares

=> 3 sweets ×4 4 sweets ×4 16 sweets ×4

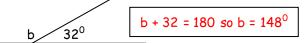
6/15 <u>Express missing numbers</u> algebraically

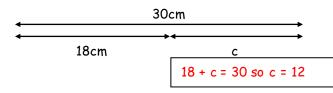
An unknown number is given a letter

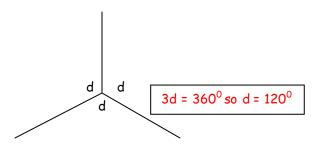
<u>Examples</u>



2a = 12 so a = 6







6/15 Use a word formula

Example: -Time to cook a turkey
Cook for 45min per kg weight
Then a further 45min

For a 6kg turkey, follow the formula:

 $45min \times 6 + 45min$

=270min + 45min

=315min

= <u>5h 15min</u>

6/16 Number sequences

• Understand position and term

Position	1 5	2	3	4	
Term	3 🗸	7	11	15	

Term to term rule = +4

Position to term rule is $\times 4 - 1$

+4

(because position $1 \times 4 - 1 = 3$)

 $nth term = n \times 4 - 1 = 4n - 1$

• Generate terms of a sequence

If the nth term is 5n + 1

 1^{st} term $(n=1) = 5 \times 1 + 1 = 6$

 2^{nd} term $(n=2) = 5 \times 2 + 1 = 11$

 3^{rd} term $(n=3) = 5 \times 3 + 1 = 16$

6/17 <u>Possible solutions of a number</u> sentence

Example: x and y are numbers

Rule: x + y = 5

Possible solutions: x = 0 and y = 5

x = 1 and y = 4

x = 2 and y = 3

x = 2 and y = 3x = 3 and y = 2

x = 4 and y = 1

x = 5 and y = 0

6/18 <u>Convert units of measure</u> <u>METRIC</u>

When converting measurements follow these rules:

- When converting from a larger unit to a smaller unit we multiply (x)
- When converting from a smaller unit to a larger unit we divide (÷)

UNITS of LENGTH

10mm = 1cm

100cm = 1m

1000m = 1km

UNITS of MASS

1000g = 1kg

1000kg = 1tonne

UNITS of TIME

60sec = 1 min

60min = 1 hour

24h = 1 day

365days = 1 year

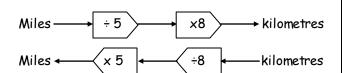
UNITS of VOLUME

1000ml = 1 litre

100cl = 1litre

6/19 <u>Convert units of measure</u> <u>METRIC/IMPERIAL</u>

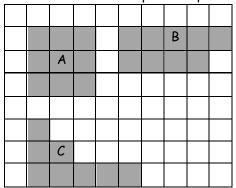
LEARN: 5 miles = 8km



6/20 Perimeter and area of shapes

Shapes can have the SAME area but different perimeters

The area of each shape is 9 squares



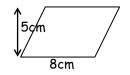
Perimeter of each shape is different

A - 12; B - 14; C -16

6/21 Area of parallelogram & triangle

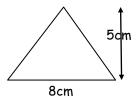
Area of parallelogram

Area of parallelogram = b x h = 8 x 5 = 40cm²



\circ Area of triangle ($\frac{1}{2}$ a parallelogram)

Area of triangle = $\frac{b \times h}{2}$ = $\frac{8 \times 5}{2}$ 20cm²

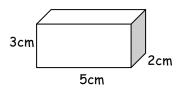


6/22 Volume

o Volume of cuboid

Volume = $1 \times w \times h$ = $5 \times 3 \times 2$

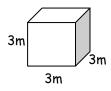
 $= 30 cm^3$



Volume of cube

Volume = $1 \times w \times h$ = $3 \times 3 \times 3$

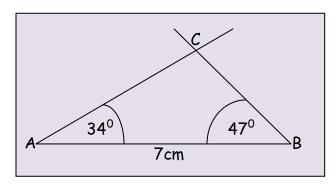
 $= 27m^3$



6/23 Construct 2D shapes

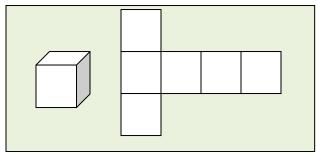
Example: Triangle with side and angles given

- o Draw line AB = 7cm
- o Draw angle 34° at point A from line AB
- o Draw angle 47° at point B from line AB
- o Extend to intersect the lines at C

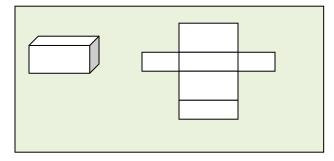


6/23 Construct 3D shapes

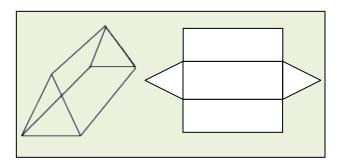
CUBE & its net



CUBOID & its net



TRIANGULAR PRISM & its net



6/24 Properties of shapes

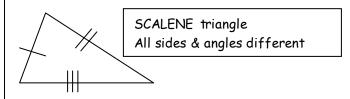
TRIANGLES - sum of angles = 180°



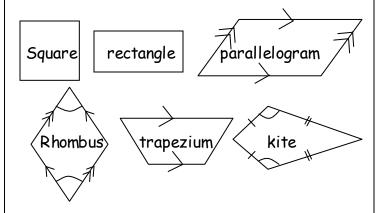
ISOSCELES triangle 2 equal sides & 2 equal angles



EQUILATERAL triangle 3 equal sides & ALL angles 60°



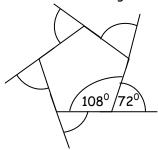
QUADRILATERALS - sum of angles = 360°



REGULAR POLGONS - all sides the same

- o Polygons have straight sides
- Polygons are named by the number sides
 - 3 sides triangle
 - 4 sides quadrilateral
 - 5 sides pentagon
 - 6 sides hexagon
 - 7 sides heptagon
 - 8 sides octagon
 - 9 sides nonagon
 - 10 sides decagon

o Sum of exterior angles is always 360°

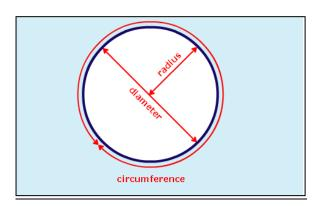


- o interior & exterior angle add up to 180°
- o the interior angles add up to:

Triangle =1 x 180° = 180° Quadrilateral =2 x 180° = 360° Pentagon =3 x 180° = 540° Hexagon =4 x 180° = 720° etc

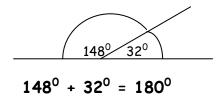
6/25 Parts of a circle

- The circumference is the distance all the way around a circle.
- The diameter is the distance right across the middle of the circle, passing through the centre.
- The radius is the distance halfway across the circle.
- The radius is always half the length of the diameter. (d = $2 \times r$) or (r = $\frac{1}{2} \times d$)

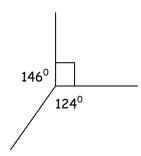


6/26 Angles and straight lines

Angles on a straight line add up to 180°

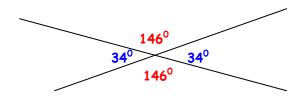


 \circ Angles about a point add up to 360°

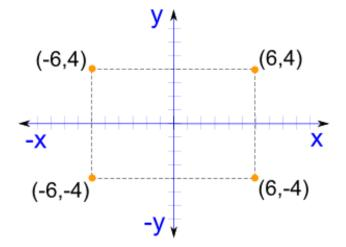


$$146^{\circ} + 90^{\circ} + 124^{\circ} = 360^{\circ}$$

o Vertically opposite angles are equal

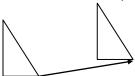


6/27 Position on a co-ordinate grid



6/28 Transformations

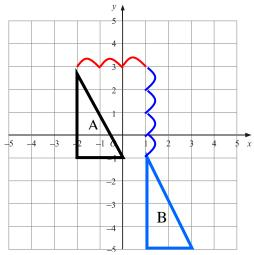
o Translation - A shape moved along a line



Example - Move shape A 3 right & 4 down

Can also be written as a vector / 3 \ Right

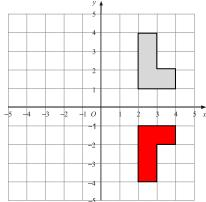
3) Right -4 Down



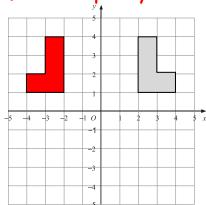
Notice:

- The new shape stays the same way up
- The new shape is the same size

Reflect a shape in x-axis



o Reflect a shape in y-axis

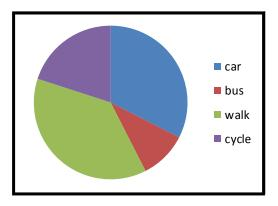


6/29 **Graphs**

o Pie chart

Transport	Frequency	Angle
Car	13	13 × 9=117 ⁰
Bus	4	4 × 9=36 ⁰
Walk	15	15 × 9=135
Cycle	8	8 × 9=72

Total frequency = 40 $360^{\circ} \div 40 = 9^{\circ}$ per person



o Line graph

Line graphs show changes in a single variable - in this graph changes in temperature can be observed.



6/30 The mean

The mean is usually known as the average. The mean is not a value from the original list. It is a typical value of a set of data

Mean = total of measures \div no. of measures

e.g.- Find mean speed of 6 cars travelling on a road

Car 1 - 66mph

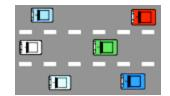
Car 2 - 57mph

Car 3 - 71mph

Car 4 - 54mph

Car 5 - 69mph

Car 6 - 58mph



Mean = <u>66+57+71+54+69+58</u>

6

= 375

= 62.5mph

Mean average speed was 62.5mph